
### MONTHLY FINANCIALS

#### NOVEMBER 2022

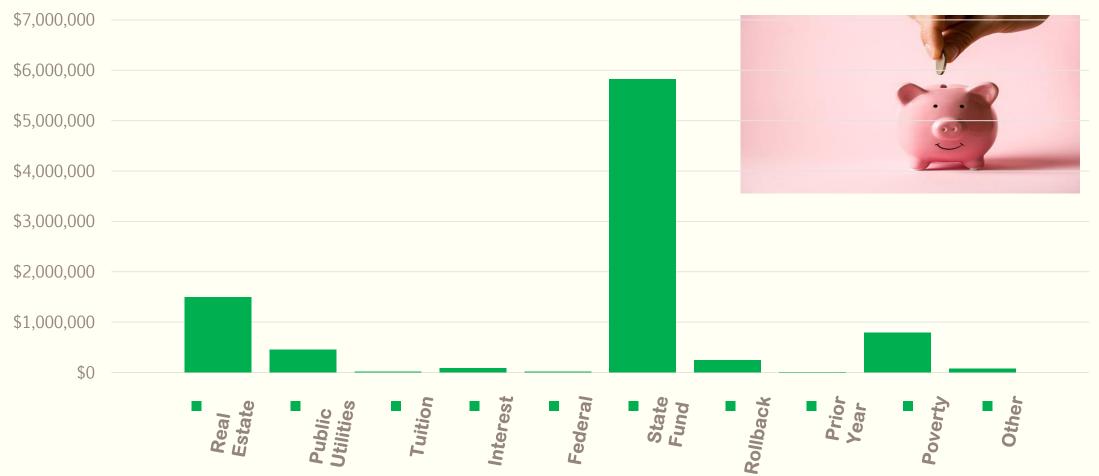
Kim Beckley, Treasurer



# GENERAL FUND REVENUES

Fiscal Year 2023 total revenues are slightly lower than budgeted: 40.15% (projected 42%)

Using new five year forecast projections

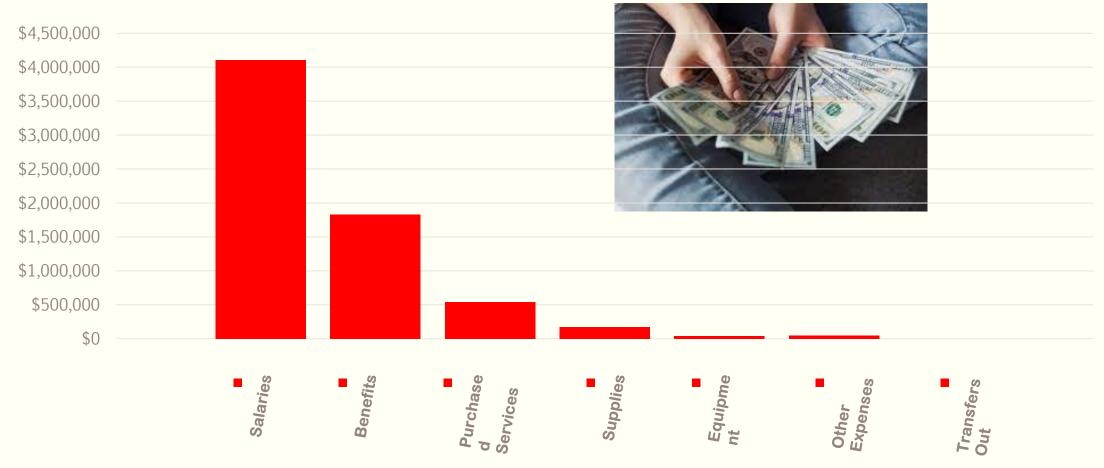


## **GENERAL FUND EXPENDITURES**


Fiscal Year 2023 total expenditures are slightly lower than budgeted: 38.53% (projected 42%)

78.66% of total expenditures related to Salaries and Benefits

Supplies and Materials are running higher than budgeted: 47.72%



## **General Fund Fiscal Year 2023**



FYTD Total Revenues \$8,993,289

FYTD Total Expenses \$8,524,604

> October Deficit \$451,236

FYTD Surplus/Deficit \$468,685

> True Days Cash 126 days

# ESSER Funds – November Activity

ESSER II Expenditures:

No expenditures

Outstanding purchase orders \$246,841.83

Balance in ESSER II - \$0.00

# ESSER Funds – November Activity

ESSER III Expenditures:

#### **\$80,652.23**

- Math and ELA curriculum, roof work, chromebooks
- Outstanding purchase orders \$633,550.19
- ESSER III Balance \$2,500,088.61 (wages, benefits, purchases services, supplies and capital outlays)

#### STATE/FEDERAL PROGRAMS

Program	November Expenditures
Early Childhood Education	\$15,288.22
ESSER III	\$80,652.23
ARP Homeless	\$ 387.58
IDEA-B Special Education	\$32,711.11
ARP IDEA-B Special Education	\$18,751.15
Title I	\$54,170.79
School Quality Improvement	\$ 5,570.82
IDEA Preschool Special Education	\$ 2,634.72
ARP IDEA Preschool Special Education	\$ 2,066.06
Title II	\$ 75.00
Total to be reimbursed	\$212,307.68

# Fund Balances as of 11/30/2022

General Fund (Fund 001) Special Revenue Fund (all other funds) Debt Service Fund (Fund 002) Permanent Improvement (Fund 003) Capital Projects Fund (004 – Bond) Capital Projects Fund (070 – School buses) Enterprise Fund (Fund 006 & 009) Trust & Agency Fund (Fund 007 & 200) **Total Fund Balances** 

#### \$7,638,738.95

- \$ 216,103.03
- \$ 27,477.24
- \$ 407,782.67
  - \$ 9,675.40
- \$ 97,773.75
- \$ 60,309.88
- \$ 83,603.38

\$8,541,464.30

- Claymont Elementary School
- Claymont Intermediate School
- Claymont Middle School
- Claymont Primary School

\$50,220 \$49,116 \$59,003 \$49,083